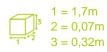


J10





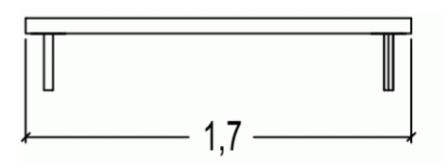


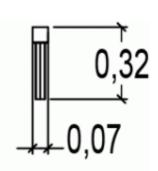


Physical inclusion Sensory inclusion Cognitive inclusion









Play value :

.

balancing

getting across





x1

x1







Installation of equipment

IMPORTANT: It is essential to refer to the installation instructions for information on the size of the safety areas.

Impact area (minimum normative surface)

Free space

