






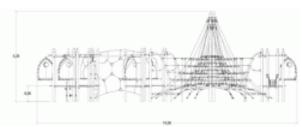


Physical inclusion Sensory inclusion Cognitive inclusion









Play value:

70 resting

sliding

meeting







x7



x5



x7



x6



taking shelter

x7



x10

getting across

x2







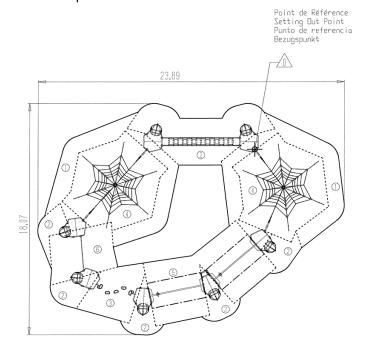


Installation of equipment

IMPORTANT: It is essential to refer to the installation instructions for information on the size of the safety areas.

Impact area (minimum normative surface)

Free space



1	1,1m	57m²
2	1,3m	62m²
3	1,7m	15,5m²
4	2,5m	82m²
5	2,6m	42,5m²
6	2,9m	18,5m²