

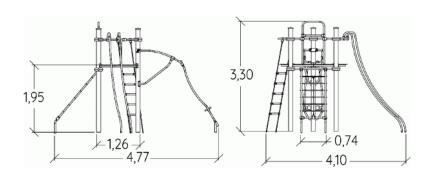




Physical inclusion Sensory inclusion Cognitive inclusion







Play value:

7

sliding

x1

meeting

x1

balancing

x2



x1

rotating



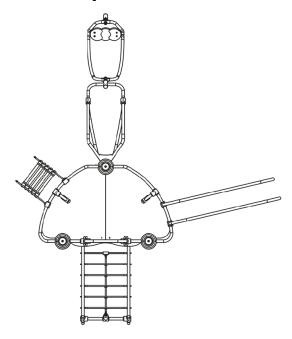


x2





Components



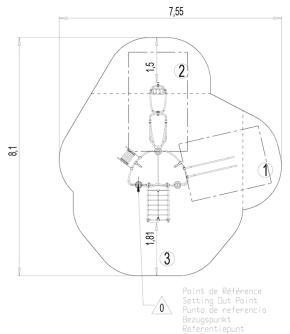
- 1 Tour Gamma
- **2** Gyro
- 3 Incline net
- A Rope ladder
- Speed slide

Installation of equipment

IMPORTANT: It is essential to refer to the installation instructions for information on the size of the safety areas.

Impact area (minimum normative surface)

Free space



| | Ŭ | |
|---|-------|--------------------|
| 1 | 0,6m | 3,5m² |
| 2 | 0,7m | 6m² |
| 3 | 1,95m | 33,5m ² |











