


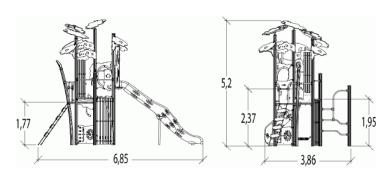


Physical inclusion Sensory inclusion Cognitive inclusion









## Play value:

**29** 

meeting

role play



sliding













**x1** 



**x**1

**x3** taking shelter

**x1** thinking

**x2** sound stimulation



tactile stimulation

**x4** 





x2

visual stimulation

handling



**x4** 

climbing

**x1** 

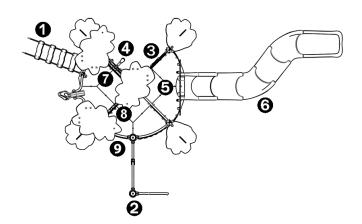
**x**1

**x3** 





## Components



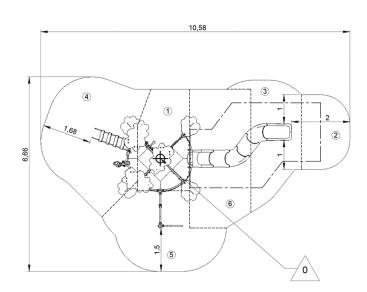
- 1 Net ladder
- 2 Interconnection
- 3 Play porthole
- 4 Clock panel
- 6 Platform Ht: 2,37 m
- 6 Toboggan Ht: 2,37 m
- Play panel
- 8 Palissade cabane
- 9 2-seater suspended seats

## \_ Installation of equipment

IMPORTANT: It is essential to refer to the installation instructions for information on the size of the safety areas.

Impact area (minimum normative surface)

Free space



	#1;	
1	0,6m	6m²
2	1m	4m²
3	1,5m	6,5m²
4	1,77m	12m²
5	1,95m	8,5m²
6	2,37m	10m²











